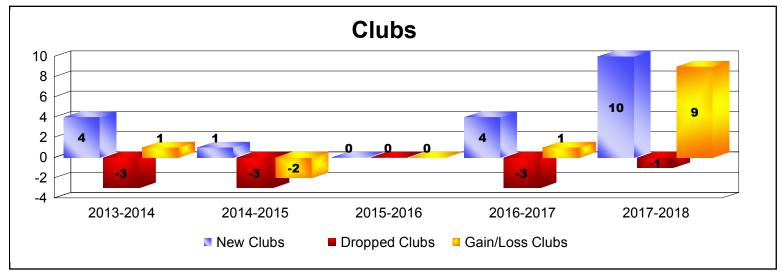
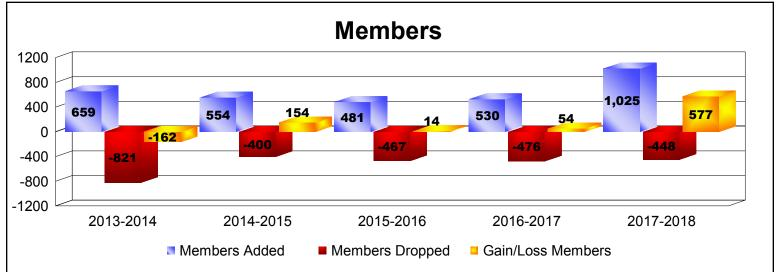
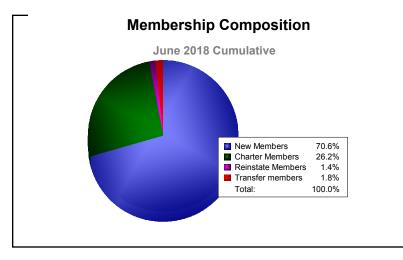
District 317 D

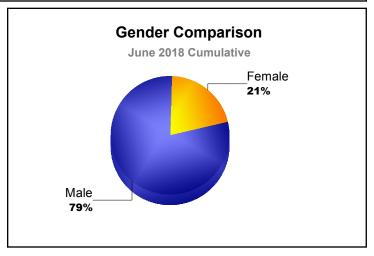
As of June 2018 Cumulative

Year	New Clubs	Dropped Clubs	Gain/ Loss Clubs	New Members	Charter Members	Reinstate Members	Transfer Members	Total Member Added	Total Members Dropped	Gain/ Loss Members
2013-2014	4	-3	1	355	139	156	9	659	-821	-162
2014-2015	1	-3	-2	504	25	19	6	554	-400	154
2015-2016	0	0	0	427	19	27	8	481	-467	14
2016-2017	4	-3	1	347	93	75	15	530	-476	54
2017-2018	10	-1	9	724	269	14	18	1025	-448	577
Average	4	-2	2	471	109	58	11	650	-522	127









MBR0065 Page 1 of 1 8/27/2018 9:24:54AM